

Public report

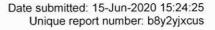
2019-20

Submitted by

Legal Name: Merri Community Health Services Limited







Organisation and contact details

Legal name	Merri Community Health Services Limited			
ABN	24550946840			
ANZSIC	Q Health Care and Social Assistance			
	8790 Other Social Assistance Services			
Business/trading name/s	Merri Health			
ASX code (if applicable)				
Postal address	11 Glenlyon Road			
	BRUNSWICK VIC 3056			
	AUSTRALIA			
Organisation phone number	(03) 9387 6711			
Number of employees covered by this report	389			
	ABN ANZSIC Business/trading name/s ASX code (if applicable) Postal address Organisation phone number Number of employees covered by			



Date submitted: 15-Jun-2020 15:24:25 Unique report number: b8y2yjxcus

Workplace profile

Manager

Manager and an alternal and an articles	Departing lovel to CEO	Employment status	No. of employees			
Manager occupational categories	Reporting level to CEO	Employment status	F	М	Total employees	
	the second se	Full-time permanent	1	0	1	
		Full-time contract	0	0	0	
CEO/Head of Business in Australia	0	Part-time permanent	0	0	0	
		Part-time contract	0	0	0	
		Casual	0	0	0	
		Full-time permanent	3	2	5	
		Full-time contract	1	0	1	
Key management personnel	-1	Part-time permanent	0	0	0	
		Part-time contract	0	0	0	
		Casual	0	0	0	
		Full-time permanent	8	3	11	
		Full-time contract	2	0	2	
Senior Managers	-2	Part-time permanent	1	0	1	
		Part-time contract	0	0	0	
		Casual	0	0	0	
		Full-time permanent	3	1 德	4	
		Full-time contract	0	0	0	
Other managers	-3	Part-time permanent	1	0	1	
		Part-time contract	0	1 📾	1	
		Casual	0	0	0	
Grand total: all managers			20	7	27	



Workplace profile

Non-manager

Non-manager occupational categories	Employment status	No. of employees (excluding graduates and apprentices)		No. of graduates (if applicable)		No. of apprentices (if applicable)		Total employees
Non-manager occupational categories		and the state of Fill and Antonio and	М	elemente Frankright	М	File Sta	М	rotal employees
	Full-time permanent	51	14	0	0	0	0	65
	Full-time contract	30	1	0	0	0	0	31
Professionals	Part-time permanent	92	10	0	0	0	0	102
Professionals	Part-time contract	35	11	0	0	0	0	46
	Casual	6	0	0	0	0	0	6
	Full-time permanent	0	0	0	0	0	0	0
	Full-time contract	0	0	0	0	0	0	0
Technicians and trade	Part-time permanent	0	0	0	0	0	0	0
	Part-time contract	0	0	0	0	0	0	0
	Casual	0	0	0	0	0	0	0
	Full-time permanent	5	2	0	0	0	0	7
	Full-time contract	2	0	0	0	0	0	2
Community and personal service	Part-time permanent	21	3	0	0	0	0	24
	Part-time contract	2	1	0	0	0	0	3
	Casual	19	6	0	0	0	0	25
	Full-time permanent	11	1	0	0	0	0	12
	Full-time contract	3	0	0	0	0	0	3
Clerical and administrative	Part-time permanent	22	0	0	0	0	0	22
	Part-time contract	2	0	0	0	0	0	2
	Casual	7	0	0	0	0	0	7
	Full-time permanent	0	0	0	0	0	0	0
	Full-time contract	0	0	0	0	0	0	0
Sales	Part-time permanent	0	0	0	0	0	0	0
	Part-time contract	0	0	0	0	0	0	0
	Casual	0	0	0	0	0	0	0
	Full-time permanent	0	0	0	0	0	0	0
	Full-time contract	0	0	0	0	0	0	0
Machinery operators and drivers	Part-time permanent	1	3	0	0	0	0	4
	Part-time contract	0	0	0	0	0	0	0
	Casual	0	1	0	0	0	0	the second second

Date submitted: 15-Jun-2020 15:24:25 Unique report number: b8y2yjxcus



	Employment status	No. of employees (excluding gra	aduates and apprentices)	No. of graduate	s (if applicable)	No. of apprentice	es (if applicable)	Total amplevesa
Non-manager occupational categories	Employment status	Frank and the Frank and Alexandra	Μ	Filmer Filmer	М	F	М	Total employees
	Full-time permanent	0	0	0	0	0	0	0
	Full-time contract	0	0	0	0	0	0	0
Labourers	Part-time permanent	0	0	0	0	0	0	0
	Part-time contract	0	0	0	0	0	0	0
	Casual	0	0	0	0	0	0	0
	Full-time permanent	0	0	0	0	0	0	0
	Full-time contract	0	0	0	0	0	0	0
Others	Part-time permanent	0	0	0	0	0	0	0
	Part-time contract	0	0	0	0	0	0	0
	Casual	0	0	0	0	0	0	0
Grand total: all non-managers		309	53	0	0	0	0	362



Reporting questionnaire

Gender equality indicator 1: Gender composition of workforce

This indicator seeks information about the gender composition of relevant employers in a standardised format, to enable the aggregation of data across and within industries. The aggregated data in your workplace profile assists relevant employers in understanding the characteristics of their workforce, including in relation to occupational segregation, the position of women and men in management within their industry or sector, and patterns of potentially insecure employment.

NB. **IMPORTANT:**

- References to the Act mean the Workplace Gender Equality Act 2012.
- A formal 'policy' and/or 'formal strategy' in this questionnaire refers to formal policies and/or strategies that are either standalone or contained within another formal policy/formal strategy.
- Data provided in this reporting questionnaire covers the TOTAL reporting period from 1 April 2019 to 31 March 2020. (This differs from the workplace profile data which is taken at a point-in-time during the reporting period).
- Answers need to reflect ALL organisations covered in this report.
- If you select "NO, Insufficient resources/expertise" to any option, this may cover human or financial resources.
- 1. Do you have formal policies and/or formal strategies in place that SPECIFICALLY SUPPORT GENDER EQUALITY relating to the following?

1.1 Recruitment

- Yes (select all applicable answers)
 - Policy
 - Strategy

No (you may specify why no formal policy or formal strategy is in place) Currently under development, please enter date this is due to be completed

- Insufficient resources/expertise
- Not a priority

1.2 Retention

- Yes (select all applicable answers)
 - Policy Strategy
- No (you may specify why no formal policy or formal strategy is in place)
- Currently under development, please enter date this is due to be completed Insufficient resources/expertise Insufficient resources/expertise Not a priority

1.3 Performance management processes

- Yes (select all applicable answers)
 - Policy
 - □ Strategy
- No (you may specify why no formal policy or formal strategy is in place)
 - Currently under development, please enter date this is due to be completed Insufficient resources/expertise Not a priority



1.4 Promotions

Yes (select all applicable answers)

Policy

Strategy

No (you may specify why no formal policy or formal strategy is in place)

- Currently under development, please enter date this is due to be completed Insufficient resources/expertise
- Not a priority

1.5 Talent identification/identification of high potentials

Yes (select all applicable answers)

Policy

Strategy

- No (you may specify why no formal policy or formal strategy is in place)
 - Currently under development, please enter date this is due to be completed Insufficient resources/expertise

Not a priority

1.6 Succession planning

Yes (select all applicable answers)

Policy

Strategy

No (you may specify why no formal policy or formal strategy is in place)
 Currently under development, please enter date this is due to be completed
 Insufficient resources/expertise
 Not a priority

1.7 Training and development

Yes (select all applicable answers)

Policy

Strategy

- No (you may specify why no formal policy or formal strategy is in place)
 - Currently under development, please enter date this is due to be completed Insufficient resources/expertise
 - Not a priority

1.8 Key performance indicators for managers relating to gender equality

Yes (select all applicable answers)

Policy

Strategy

No (you may specify why no formal policy or formal strategy is in place)

- Currently under development, please enter date this is due to be completed Insufficient resources/expertise
- Not a priority

1.9 Gender equality overall

Yes (select all applicable answers)

Policy

Strategy Strategy

- No (you may specify why no formal policy or formal strategy is in place)
 - Currently under development, please enter date this is due to be completed Insufficient resources/expertise
 - Not a priority





1.10 How many employees were promoted during the reporting period against each category below? IMPORTANT: Because promotions are included in the number of appointments in Q1.11, the number of promotions should never exceed appointments.

	Managers		Non-managers	
	Female	Male	Female	Male
Permanent/ongoing full-time employees	3	0	0	0
Permanent/ongoing part-time employees	0	0	0	0
Fixed-term contract full-time employees	1	0	0	0
Fixed-term contract part-time employees	1	0	0	0
Casual employees	0	0	0	0

1.11 How many appointments in total were made to manager and non-manager roles (based on WGEA-defined managers/non-managers) during the reporting period (add the number of external appointments and internal promotions together)?

	Female	Male
Number of appointments made to MANAGER roles (including promotions)	6	0
Number of appointments made to NON-MANAGER roles (including promotions)	87	12

1.12 How many employees resigned during the reporting period against each category below?

	Managers		Non-managers	
	Female	Male	Female	Male
Permanent/ongoing full-time employees	0	1	9	0
Permanent/ongoing part-time employees	0	0	22	0
Fixed-term contract full-time employees	0	0	9	2
Fixed-term contract part-time employees	0	0	13	3
Casual employees	0	0	22	7

1.13 If your organisation would like to provide additional information relating to gender equality indicator 1, please do so below.

Gender equality indicator 2: Gender composition of governing bodies

Gender composition of governing bodies is an indicator of gender equality at the highest level of organisational leadership and decision-making. This gender equality indicator seeks information on the representation of women and men on governing bodies. The term "governing body" in relation to a relevant employer is broad and depends on the nature of your organisation. It can mean the board of directors, trustees, committee of management, council or other governing authority of the employer.

- 2. The organisation(s) you are reporting on will have a governing body. In the Act, governing body is defined as "the board of directors, trustees, committee of management, council or other governing authority of the employer". This question relates to the highest governing body for your Australian entity, even if it is located overseas.
 - 2.1 Please answer the following questions relating to each governing body covered in this report.



Note: If this report covers more than one organisation, the questions below will be repeated for each organisation before proceeding to question 2.2.

If your organisation's governing body is the same as your parent entity's, you will need to add your organisation's name BUT the numerical details of your parent entity's governing body.

2.1a.1 Organisation name?

Merri Health

2.1b.1 What gender is the Chair on this governing body (if the role of the Chair rotates, enter the gender of the Chair at your last meeting)?

	Female	Male
Number	0	1

2.1c.1 How many other members are on this governing body (excluding the Chair/s)?

	Female	Male
Number	4	3

2.1d.1 Has a target been set to increase the representation of women on this governing body?

- Governing body/board has gender balance (e.g. 40% women/40% men/20% either)
- Currently under development, please enter date this is due to be completed
- Insufficient resources/expertise
- Do not have control over governing body/board appointments (provide details why):
- Board appointments are done via community membership nomination and vote, Merri Health does not have the constitutional right to make board appointments with exception of 4 specialist recruitment appointments. However woman representation and gender balance is discussed at board level and noted. Not a priority
- Other (provide details):

2.1g.1 Are you reporting on any other organisations in this report?



- 2.2 Do you have a formal selection policy and/or formal selection strategy for governing body members for ALL organisations covered in this report?
 - Yes (select all applicable answers)

Policy

□ Strategy

- No (you may specify why no formal selection policy or formal selection strategy is in place)
 - In place for some governing bodies
 - Currently under development, please enter date this is due to be completed Insufficient resources/expertise

 - Do not have control over governing body appointments (provide details why)
 - Not a priority
 - Other (provide details):
- Does your organisation operate as a partnership structure (i.e. select NO if your organisation is an 2.3 "incorporated" entity - Pty Ltd, Ltd or Inc; or an "unincorporated" entity)?

 [☐] Yes
 ☑ No (you may specify why a target has not been set)



□ Yes No No

2.5 If your organisation would like to provide additional information relating to gender equality indicator 2, please do so below.

NA

Gender equality indicator 3: Equal remuneration between women and men

Equal remuneration between women and men is a key component of improving women's economic security and progressing gender equality.

3. Do you have a formal policy and/or formal strategy on remuneration generally?

Yes (select all applicable answers)

Policy

□ Strategy

- No (you may specify why no formal policy or formal strategy is in place)
 - Currently under development, please enter date this is due to be completed Insufficient resources/expertise

 - Salaries set by awards/industrial or workplace agreements
 - Non-award employees paid market rate
 - Not a priority
 - Other (provide details):

Are specific gender pay equity objectives included in your formal policy and/or formal strategy? 3.1

Yes (provide details in question 3.2 below)

No (you may specify why pay equity objectives are not included in your formal policy or formal strategy) Currently under development, please enter date this is due to be completed

- Salaries set by awards/industrial or workplace agreements Insufficient resources/expertise
- Non-award employees paid market rate
- □ Not a priority
- Other (provide details):
- 3.2 Does your formal policy and/or formal strategy include any of the following gender pay equity objectives (select all applicable answers)?
 - To achieve gender pay equity
 - To ensure no gender bias occurs at any point in the remuneration review process (for example at
 - commencement, at annual salary reviews, out-of-cycle pay reviews, and performance pay reviews)
 - To be transparent about pay scales and/or salary bands
 - To ensure managers are held accountable for pay equity outcomes
 - To implement and/or maintain a transparent and rigorous performance assessment process
 - Other (provide details):

Have you analysed your payroll to determine if there are any remuneration gaps between women and men (i.e. 4 conducted a gender pay gap analysis)?

Yes - the most recent gender remuneration gap analysis was undertaken:

- Within last 12 months Within last 1-2 years
- More than 2 years ago but less than 4 years ago
- Other (provide details):
- No (you may specify why you have not analysed your payroll for gender remuneration gaps)
 - Currently under development, please enter date this is due to be completed
 - Insufficient resources/expertise



☐ Salaries for ALL employees (including managers) are set by awards or industrial agreements AND there is no room for discretion in pay changes (for example because pay increases occur only when there is a change in tenure or qualifications)

Salaries for SOME or ALL employees (including managers) are set by awards or industrial agreements and there IS room for discretion in pay changes (because pay increases can occur with some discretion such as performance assessments)

Non-award employees paid market rate

Not a priority

Other (provide details):

4.01 You may provide details below on the type of gender remuneration gap analysis that has been undertaken (for example like-for-like and/or organisation-wide).

In line with Merri's comprehensive pay gap analysis undertaken in 2018, Merri undertakes an annual pay gap analysis in accordance with our performance review framework and remuneration policy.

4.1 Did you take any actions as a result of your gender remuneration gap analysis?

Yes - indicate what actions were taken (select all applicable answers)

- Created a pay equity strategy or action plan
- Identified cause/s of the gaps
- Reviewed remuneration decision-making processes
- Analysed commencement salaries by gender to ensure there are no pay gaps
- Analysed performance ratings to ensure there is no gender bias (including unconscious bias)
- Analysed performance pay to ensure there is no gender bias (including unconscious bias)
- Trained people-managers in addressing gender bias (including unconscious bias)
- Set targets to reduce any organisation-wide gaps
- Reported pay equity metrics (including gender pay gaps) to the governing body
- Reported pay equity metrics (including gender pay gaps) to the executive
- Reported pay equity metrics (including gender pay gaps) to all employees
- Reported pay equity metrics (including gender pay gaps) externally
- Corrected like-for-like gaps
- Conducted a gender-based job evaluation process
- Implemented other changes (provide details):
- reduced like-for-like gaps
- No (you may specify why no actions were taken resulting from your remuneration gap analysis)
 - Over the second se
 - Currently under development, please enter date this is due to be completed
 - Insufficient resources/expertise
 - Salaries set by awards/industrial or workplace agreements
 - Non-award employees are paid market rate
 - Unable to address cause/s of gaps (provide details why):
 - Not a priority
 - Other (provide details):
- 4.2 If your organisation would like to provide additional information relating to gender equality indicator 3, please do so below:
 - NA

Gender equality indicator 4: Flexible working and support for employees with family and caring responsibilities

This indicator will enable the collection and use of information from relevant employers about the availability and utility of employment terms, conditions and practices relating to flexible working arrangements for employees and to working arrangements supporting employees with family or caring responsibilities. One aim of this indicator is to improve the capacity of women and men to combine paid work and family or caring responsibilities through such arrangements. The achievement of this goal is fundamental to gender equality and to maximising Australia's skilled workforce.





A "PRIMARY CARER" is the member of a couple or a single carer, REGARDLESS OF GENDER, identified as having 5. greater responsibility for the day-to-day care of a child.

Do you provide EMPLOYER FUNDED paid parental leave for PRIMARY CARERS that is available for women AND men, in addition to any government funded parental leave scheme for primary carers?

Yes. (Please indicate how employer funded paid parental leave is provided to the primary carer):

By paying the gap between the employee's salary and the government's paid parental leave scheme
 By paying the employee's full salary (in addition to the government's paid scheme), regardless of the period of

time over which it is paid. For example, full pay for 12 weeks or half pay for 24 weeks

As a lump sum payment (paid pre- or post- parental leave, or a combination)

□ No, we offer paid parental leave for primary carers that is available to women ONLY (e.g. maternity leave). (Please indicate how employer funded paid parental leave is provided to women ONLY):

By paying the gap between the employee's salary and the government's paid parental leave scheme

By paying the employee's full salary (in addition to the government's paid scheme), regardless of the period of time over which it is paid. For example, full pay for 12 weeks or half pay for 24 weeks

As a lump sum payment (paid pre- or post- parental leave, or a combination)

□ No, we offer paid parental leave for primary carers that is available to men ONLY. (Please indicate how employer funded paid parental leave is provided to men ONLY):

By paying the gap between the employee's salary and the government's paid parental leave scheme

By paying the employee's full salary (in addition to the government's paid scheme), regardless of the period of time over which it is paid. For example, full pay for 12 weeks or half pay for 24 weeks

As a lump sum payment (paid pre- or post- parental leave, or a combination)

No, not available (you may specify why this leave is not provided)

Currently under development, please enter date this is due to be completed

Insufficient resources/expertise

Government scheme is sufficient

Not a priority

- Other (provide details):
- 5.1 How many weeks of EMPLOYER FUNDED paid parental leave for primary carers is provided? If different amounts of leave are provided (e.g. based on length of service) enter the MINIMUM number of weeks provided to eligible employees:

12

If your organisation would like to provide additional information on your paid parental leave for primary 5a. carers e.g. eligibility period, where applicable the maximum number of weeks provided, and other arrangements you may have in place, please do so below.

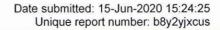
We do not have a eligibility period for paid parental leave however the amount offered under 12 months of service is in line with the WGEA recommendations.

- 5.2 What proportion of your total workforce has access to employer funded paid parental leave for PRIMARY CARERS?
 - In your calculation, you MUST INCLUDE CASUALS when working out the proportion.

□ <10% 10-20% 21-30% □ 31-40% □ 41-50% 51-60% 61-70% 71-80% 81-90% 91-99% ⊠ 100%

53 Please indicate whether your employer funded paid parental leave for primary carers covers:







6. A "SECONDARY CARER" is a member of a couple or a single carer, REGARDLESS OF GENDER, who is not the primary carer.

Do you provide EMPLOYER FUNDED paid parental leave for SECONDARY CARERS that is available for men and women, in addition to any government funded parental leave scheme for secondary carers?

🛛 Yes

- On No, we offer paid parental leave for SECONDARY CARERS that is available to men ONLY (e.g. paternity leave)
- No, we offer paid parental leave for SECONDARY CARERS that is available to women ONLY
- No (you may specify why employer funded paid parental leave for secondary carers is not paid)
 - Currently under development, please enter date this is due to be completed
 - Insufficient resources/expertise
 - Government scheme is sufficient
 - Not a priority
 - Other (provide details):
- 6.1 How many days of EMPLOYER FUNDED parental leave is provided for SECONDARY CARERS? If different amounts of leave are provided (e.g. based on length of service) enter the MINIMUM number of days provided to eligible employees:

10

6a. If your organisation would like to provide additional information on your paid parental leave for SECONDARY CARERS e.g. eligibility period, other arrangements you may have in place etc, please do so below.

We do not have a eligibility period for paid secondary carers leave.

- 6.2 What proportion of your total workforce has access to employer funded paid parental leave for SECONDARY CARERS?
 - In your calculation, you MUST INCLUDE CASUALS when working out the proportion.
 - <10%
 10-20%
 21-30%
 31-40%
 41-50%
 51-60%
 61-70%
 71-80%
 81-90%
 91-99%
 № 100%
- 6.3 Please indicate whether your employer funded paid parental leave for secondary carers covers:
 - Adoption Surrogacy Stillbirth
- 7. How many MANAGERS have taken parental leave during the reporting period (paid and/or unpaid)? Include employees still on parental leave, regardless of when it commenced.

	Primary ca	arer's leave	Secondary	carer's leave
	Female	Male	Female	Male
Managers	0	0	0	0

7.1 How many NON-MANAGERS have taken parental leave during the reporting period (paid and/or unpaid)? Include employees still on parental leave, regardless of when it commenced.



	Primary ca	Primary carer's leave		carer's leave
	Female	Male	Female	Male
Non-managers	13	0	0	3

8. How many MANAGERS, during the reporting period, ceased employment before returning to work from parental leave, regardless of when the leave commenced?

Include those where parental leave was taken continuously with any other leave type. For example, where
annual leave or any other paid or unpaid leave is also taken at that time.

 'Ceased employment' means anyone who has exited the organisation for whatever reason, including resignations, redundancies and dismissals.

	Female	Male
Managers	0	0

- 8.1 How many NON-MANAGERS, during the reporting period, ceased employment before returning to work from parental leave, regardless of when the leave commenced?
 - Include those where parental leave was taken continuously with any other leave type. For example, where annual leave or any other paid or unpaid leave is also taken at that time.
 - 'Ceased employment' means anyone who has exited the organisation for whatever reason, including resignations, redundancies and dismissals.

	Female	Male	
Non-managers	2	0	

- 9. Do you have a formal policy and/or formal strategy on flexible working arrangements?
 - Yes (select all applicable answers)
 - Policy Strategy
 - □ No (you may specify why no formal policy or formal strategy is in place)
 - Currently under development, please enter date this is due to be completed
 - Insufficient resources/expertise
 - Don't offer flexible arrangements
 - Not a priority
 - Other (provide details):
- 10. Do you have a formal policy and/or formal strategy to support employees with family or caring responsibilities?
 - Yes (select all applicable answers)
 - Policy
 - □ Strategy
 - No (you may specify why no formal policy or formal strategy is in place)
 - Currently under development, please enter date this is due to be completed
 - Insufficient resources/expertise
 - Included in award/industrial or workplace agreement
 - Not a priority
 - Other (provide details):
- 11. Do you offer any other support mechanisms, other than leave, for employees with family or caring responsibilities (eg, employer-subsidised childcare, breastfeeding facilities)?

X Yes

- No (you may specify why non-leave based measures are not in place)
 - Currently under development, please enter date this is due to be completed Insufficient resources/expertise
 - Not a priority



11.1

Other (provide details):

Where only one worksite exists, for example a head-office, select "Available at all worksites". Employer subsidised childcare Available at some worksites only Available at all worksites On-site childcare Available at some worksites only Available at all worksites Breastfeeding facilities Available at some worksites only Available at all worksites Childcare referral services Available at some worksites only Available at all worksites Internal support networks for parents Available at some worksites only Available at all worksites C Return to work bonus (only select this option if the return to work bonus is NOT the balance of paid parental leave when an employee returns from leave) Available at some worksites only Available at all worksites Information packs to support new parents and/or those with elder care responsibilities Available at some worksites only Available at all worksites Referral services to support employees with family and/or caring responsibilities Available at some worksites only
 Available at all worksites Targeted communication mechanisms, for example intranet/ forums Available at some worksites only Available at all worksites Support in securing school holiday care Available at some worksites only

Please select what support mechanisms are in place and if they are available at all worksites.

- Available at all worksites
- Coaching for employees on returning to work from parental leave Available at some worksites only
 - Available at all worksites
- Parenting workshops targeting mothers
 - Available at some worksites only
 - Available at all worksites
- Parenting workshops targeting fathers
- Available at some worksites only
 - Available at all worksites
- None of the above, please complete question 11.2 below
- Do you have a formal policy and/or formal strategy to support employees who are experiencing family or domestic 12 violence?
 - Yes (select all applicable answers)
 - Policy
 - Strategy
 - □ No (you may specify why no formal policy or formal strategy is in place)
 - Currently under development, please enter date this is due to be completed
 - Insufficient resources/expertise
 - Included in award/industrial or workplace agreements
 Not aware of the need

 - Not a priority
 - Other (please provide details):
- 13. Other than a formal policy and/or formal strategy, do you have any support mechanisms in place to support employees who are experiencing family or domestic violence?





Yes (select all applicable answers)

- Employee assistance program (including access to a psychologist, chaplain or counsellor)
- Training of key personnel
- A domestic violence clause is in an enterprise agreement or workplace agreement
- Workplace safety planning
- Access to paid domestic violence leave (contained in an enterprise/workplace agreement)
- Access to unpaid domestic violence leave (contained in an enterprise/workplace agreement)
- Access to paid domestic violence leave (not contained in an enterprise/workplace agreement)
- Access to unpaid leave
- Confidentiality of matters disclosed
- Referral of employees to appropriate domestic violence support services for expert advice
- Protection from any adverse action or discrimination based on the disclosure of domestic violence Flexible working arrangements
- Provision of financial support (e.g. advance bonus payment or advanced pay)
- Offer change of office location
- Emergency accommodation assistance
- Access to medical services (e.g. doctor or nurse)

Other (provide details): No (you may specify why no other support mechanisms are in place)

- Currently under development, please enter date this is due to be completed
- Insufficient resources/expertise
- Not aware of the need
- □ Not a priority
- Other (provide details):
- Where any of the following options are available in your workplace, are those option/s available to both women 14. AND men?
 - flexible hours of work
 - compressed working weeks
 - time-in-lieu
 - telecommuting
 - part-time work
 - job sharing
 - carer's leave
 - purchased leave
 - unpaid leave.

Options may be offered both formally and/or informally.

For example, if time-in-lieu is available to women formally but to men informally, you would select NO.

Yes, the option/s in place are available to both women and men. No, some/all options are not available to both women AND men.

Which options from the list below are available? Please tick the related checkboxes. 14.1 Unticked checkboxes mean this option is NOT available to your employees.

	Managers		Non-managers	
	Formal	Informal	Formal	Informal
Flexible hours of work	\boxtimes	\boxtimes	\boxtimes	\boxtimes
Compressed working weeks	\boxtimes		\boxtimes	
Time-in-lieu	\boxtimes	\boxtimes	\boxtimes	\boxtimes
Telecommuting	\boxtimes		\boxtimes	
Part-time work	\boxtimes		\boxtimes	
Job sharing	\boxtimes		\boxtimes	
Carer's leave	\boxtimes		\boxtimes	
Purchased leave	\boxtimes		\boxtimes	
Unpaid leave	\boxtimes		\boxtimes	

14.3 You may specify why any of the above options are NOT available to your employees.



The prevention of sex-based harassment and discrimination (SBH) has been identified as important in improving workplace participation. Set by the Minister, this gender equality indicator seeks information on the existence of a SBH policy and/or strategy and whether training of managers on SBH is in place.

16. Do you have a formal policy and/or formal strategy on sex-based harassment and discrimination prevention?

- Yes (select all applicable answers)
 - Policy
 - ☐ Strategy
- No (you may specify why no formal policy or formal strategy is in place)
 - Currently under development, please enter date this is due to be completed Insufficient resources/expertise
 - Included in award/industrial or workplace agreement
 - Not a priority
 - Other (provide details):
- 16.1 Do you include a grievance process in any sex-based harassment and discrimination prevention formal policy and/or formal strategy?

X Yes

- No (you may specify why a grievance process is not included)
 - Currently under development, please enter date this is due to be completed Insufficient resources/expertise

 - Other (provide details):
- 17. Do you provide training for all managers on sex-based harassment and discrimination prevention?
 - Yes please indicate how often this training is provided:
 - At induction
 - At least annually
 - Every one-to-two years
 - Every three years or more
 - □ Varies across business units
 - Other (provide details):
 - No (you may specify why this training is not provided)
 - Currently under development, please enter date this is due to be completed
 - Insufficient resources/expertise
 - Not a priority
 - Other (provide details):
 - 17.1 If your organisation would like to provide additional information relating to gender equality indicator 6, please do so below:

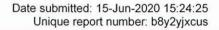
NA

Other

18. If your organisation has introduced any outstanding initiatives that have resulted in improved gender equality in your workplace, please tell us about them.

(As with all questions in this questionnaire, information you provide here will appear in your public report.)

Removed eligibility period to access employer-funded paid parental leave for both primary and secondary carer (early than WGEA requirement) and have an approved business case to have superannuation to be paid on government-funded paid parental leave schemes and increase Secondary carer parental leave - increase to 4 weeks (early then required by WGEA).





Workplace

Gender Equality

Important notes:

- 1. Proportions are based on the data contained in your workplace profile and reporting questionnaire.
- Some proportion calculations will not display until you press Submit at step 6 on the reporting page in the portal. When your CEO signs off the report prior to it being submitted, it is on the basis that the proportions will only reflect the data contained in the report.
- 3. If any changes are made to your report after it has been submitted, the proportions calculations will be refreshed and reflect the changes after you have pressed **Re-submit** at step 6 on the reporting page.

Based upon your workplace profile and reporting questionnaire responses:

Gender composition of workforce

1. the gender composition of your workforce overall is 84.6% females and 15.4% males.

Promotions

- 2. 100.0% of employees awarded promotions were women and 0.0% were men
 - i. 100.0% of all manager promotions were awarded to women
 - ii. 0.0% of all non-manager promotions were awarded to women.
- 3. 53.0% of your workforce was part-time and 20.0% of promotions were awarded to part-time employees.

Resignations 4. 85.20

ii.

- 85.2% of employees who resigned were women and 14.8% were men
 - 0.0% of all managers who resigned were women
 - 86.2% of all non-managers who resigned were women.
- 5. 53.0% of your workforce was part-time and 43.2% of resignations were part-time employees.

Employees who ceased employment before returning to work from parental leave

- i. 15.4% of all women who utilised parental leave ceased employment before returning to work
- ii. 0.0% of all men who utilised parental leave ceased employment before returning to work
- iii. N/A managers who utilised parental leave and ceased employment before returning to work were women
- iv. 100.0% of all non-managers who utilised parental leave and ceased employment before returning to work were women.

Notification and access

List of employee organisations:

ANMF, VAHPA, ASU, HWU< HSU, PS, CPSU

CEO sign off confirmation

Name of CEO or equivalent:

Tassia Michaleas

CEO signature:

Confirmation CEO has signed the report:

t 1/06/2020 Date: